

Mental Health Recovery: Primary Care & MH

June HWBB



DHSC Mental Health Recovery action plan





COVID-19 mental health and wellbeing recovery action plan

Our plan to prevent, mitigate and respond to the mental health impacts of the pandemic during 2021 to 2022

Published 27 March 2021

Contents

Joint ministerial foreword	3
1. Introduction	5
Our objectives for recovery	5
COVID-19 mental health and wellbeing recovery action plan	6
2. Resilience and recovery	8
Individuals	8
Communities: the people we know and interact with day to day	10
Children and young people	15
Addressing mental health inequalities arising from the pandemic	22
3. Addressing the wider determinants of mental health	36
Financial security and employment support	36
Employer and workplace support	40

Need to fully embed/accelerate delivery of new integrated primary-community MH hub model: 'Community Living Well+' (RBKC) or Community MH Hub (Westminster)



Serious mental illnesses

Individuals living with serious mental illnesses often face the greatest challenges with their mental health, and have reported more acute difficulties during the pandemic. The roadmap out of lockdown is for many a very welcome step back toward normality, but may well present challenges for those living with a severe mental illness and navigating further changes to life and routine. We also know that this group are at greater risk of poor physical health and have a higher premature mortality rate than the general population. In the context of COVID-19, we have worked across the NHS, public health and the voluntary and community sector to support the psychological and social needs of this group during this time, and most recently to support equitable uptake of the COVID-19 vaccine.

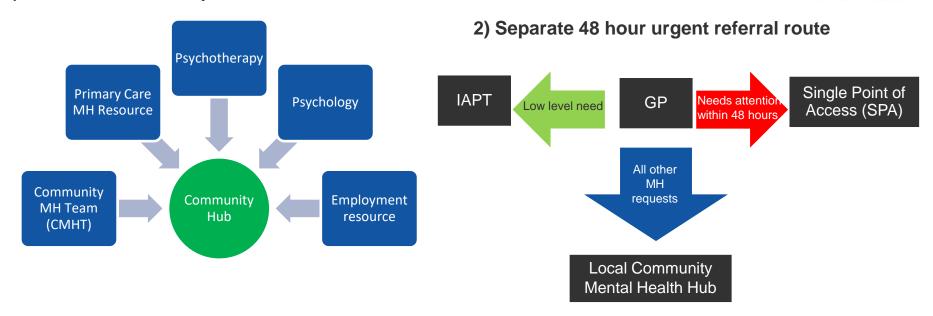
Holistic and joined up support for this group will continue to be a priority area for action during the coming year and beyond.

In particular, the implementation of the modernised <u>Community Mental Health Framework</u> presents a real opportunity for local systems to come together and consider the psychosocial needs of this group in the round. These new and integrated models of care move away from siloed, hard-to-reach services towards joined up care across primary and secondary health care, social care, the voluntary and community sector, and housing to support individuals with long term and severe mental illnesses to stay well and recover in the community. On top of planned investment, these transformation plans will benefit from additional funding in 2021 to 2022 to go further, faster.

10 Principles of new Community Hub Model

Central and North West London NHS Foundation Trust

1) All resource, where possible, in the hub




3) Community hubs aligned to PCNs



4) Regular Hub and PCN catch ups



5) Less focus on caseloads more on flow



10 Principles of new Community Hub Model




6) Daily Senior Triage meeting





7) DIALOG+ to be used to inform every assessment



8) Every person to have a named worker



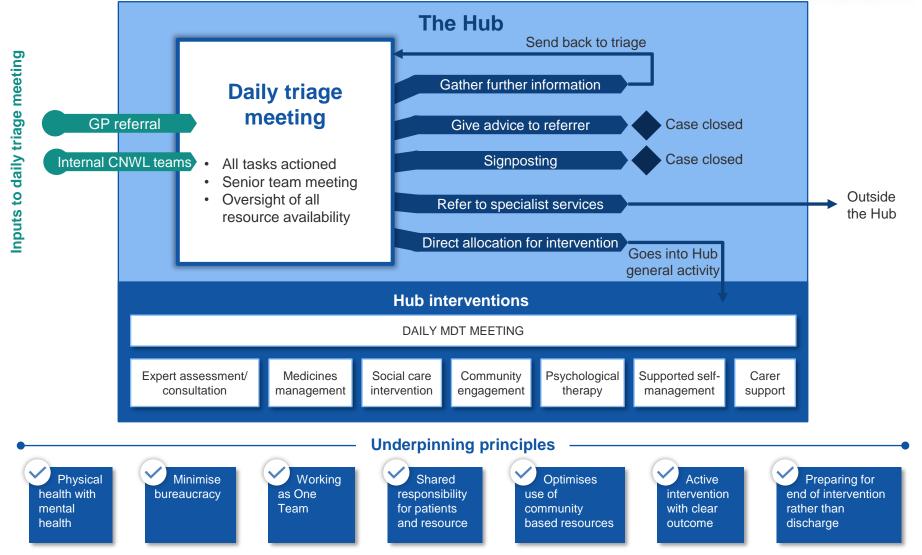
9) Delivery of intervention based care not generic care coordination



10) Every member of staff dedicated to supporting the physical health needs of their service users

Overall Delivery model







How will this improve services?



- No primary, secondary care divide conversations and tasks, not referrals
- No thresholds
- Rapid communication to patient and referrer following triage
- Shared ownership of resource utilisation
- More intervention than assessment defined, shorter, outcome informed episodes of care
- Redefining discharge no cliff edges
- Increased confidence of primary care clinicians through regular contact with mental health colleagues and MDT support
- Enhanced offer incorporating 3rd sector, social care and new innovative roles
- Enhanced patient experience, referrer experience, staff experience



Where are we on implementation in Westminster?

- New integrated, population based community mental health hubs went live in September 2020
- Regular review and tweaking of the model of delivery with significant positive improvements in the triage model and integrated working within the teams across professions
- Continual effort to ensure that the social care agenda is being delivered in the hubs at all areas of the new pathway e.g. identifying and addressing social care needs at the earliest stage (triage) and ensuring service users receive the required assessments and care that is care act compliant throughout their recovery journey
- Currently undertaking a review against the SOP. Action plans will be developed and led locally to address areas of improvement using learning from good practice across teams
- Mental Health Additional Role Reimbursement Scheme (ARRS) roles have been agreed for each of the four PCNs in Central London. Job description has been agreed with PCN directors and will be out to advert ASAP. This role will support the triage function of the new hubs in addition to working closely and supporting with GP practices in the aligned PCNs

















Where are we on implementation in K&C?

- SOP drafted being finalised
- Final detail around staffing and process being added to the triage functions of each hub
- Comms and engagement group formed with reps from CNWL, CLW and LA – Comms strategy developed and outputs and timeframes defined
- Systems and IT group formed to deliver data migration of cases into the integrated hub teams as well as IT support, phonelines, emails that will need to be set up to ensure a fluid pathway
- Both Primary and secondary care staff combined and aligned to PCNs
- Training package for all staff being developed and will be delivered July
 September
- Social Care T&F group restarted to ensure Social Care agenda being delivered in the new teams
- PCN introductory engagement sessions with lead consultant and manager from each PCN
- Recruitment to new roles both in CNWL and newly expanded 3rd sector contracts underway



















Further detail RBKC: Old Structures

K&C South CMHT

K&C North CMHT

QPP CMHT

PCLN

Step 4

New Structures

Covering borough of K&C

K&C South Hub

Brompton PCN

K&C South PCN

K&C North Hub

Neohealth PCN WestHill & Inclusive K&C PCN

Covering borough of Westminster

QPP Hub

WestHill & Inclusive QPP PCN













Needs attention within 48 hours





GP referral pathway

Patient presents at GP with MH need

Takes self referrals

COMMUNITY LIVING WELL+

IAPT

Local Community Mental Health Hubs **Wellbeing Services**

- Peer Support
- Navigators
- Employment Support

Please note there will be strong links between IAPT, SPA, Community Hubs and Wellbeing Services all of which will take and receive referrals from each other and work in an integrated way to deliver care for the local population of K&C and QPP